


Recent trends in Management and Commerce

Vol: 1(1), 2019

REST Publisher; ISBN No: 978-81-936097-6-7

Website: http://restpublisher.com/bookseries/rmc/



Strategy Implementation as Part of Strategic Management Using EDAS Methodology

* Chandanshiv Vandana Rushabh

SST College of Arts and Commerce, Maharashtra, India
*Corresponding Author Email: vandanachandanshiv@sstcollege.edu.in

Abstract: Implementing a strategy involves creating goals, procedures, and policies that will improve an industry's or the company's competitiveness. of strategic management The main focus is on resources to achieve these goals and Effective allocation of personnel. (alternative) better than average solution. The Through an Strategy management techniques aid companies in determining their direction and expanding. These techniques include assessment, review, and evolution that can assist in defining new corporate goals, generate workable and desirable objectives, and assist the corporation regain a competitive advantage. Strategic management is a business's goals and all that is necessary to carry out the objectives Constant planning, monitoring, analysis of requirements And the assessment is. As the nature of the business environment changes, Organizations must constantly evaluate their winning strategies. Research significance: In what ways does strategic management work then? In part of its strategically methodology, a corporation establishes a culture of ongoing evaluation to surpass competitors. Although it may appear simple, It is a challenging process, both short and long Big picture of the company for term purposes includes creating. Effective Management sets objectives, internal to the organization and evaluating the external environment, strategies Reviewing and throughout administration Ensuring the use of procedures including organisation. The two activities of corporate planning are to establish broad goals for your business and develop a plan to attain them. It requires pausing from day-to-day activity to think about the direction your business is moving and what its top goals should be. Methology: Alternative: Rationale, Strategy Definition, Major Contributors, and Application of Strategy. Evaluation Preference: Fall of Greek City- States, Roman Empire, Industrial Revolution, Future. Result: "As a result, the main contributors rank first have received, whereas the use of the strategy is low Ranks, Conclusion: "Database for strategic management in EDAS system Value, it is the main contributors and the best shows that results in rankings".

Keywords: Rationale, Strategy Definition, Roman Empire, Industrial Revolution

1. INTRODUCTION

The academic development of business strategy principles finds immediate organizational application in the field of strategic management. To maximize resources being used with respect to objectives, the corporate strategy requires analysis of a firm's internal and external contexts. [1] Several characteristics of strategic administration studies include seem to contribute to just what Daft and Lew in refer to as "incremental, footnoteon-footnote research" and a "sense of irrelevance." Many of the concepts used in the current research were created decades ago based on research done on organizations in the context of their settings.[2] Finding and maintaining a solid product niche and reaping systematic benefits from user engagement are duties of strategic management. On the other hand, large innovative organizations often have an extensive organization structure and broad-front technical operations. [3] As a consequence of the time has come to expand the evaluation of strategic senior management (SM) classes and competition once again. Many authors have explored the idea of strategy across time. [4] As it enters its third year of publication, the Corporate Strategy Journal (SMJ) maintains its position as one of the management field's most significant journals. When numerous authors looked at how other management articles in SMJ affected internal published changes over time, specifically regarding the journal's diversification and content. [5] In the Today's businesses place a lot of emphasis on strategic organization due to the dynamic and competitive environment. Strategic management consists of three main processes that interact and are interconnected. The three processes are delivery, control, and strategies. [6] All pharmaceutical reforms in the industry are supported by its fundamental structure, which has had a significant impact on strategy and technique. The process of formulating a strategy is considered in both practice and academic settings. Consequently, while discussing this school, particularly in light of the critique, [8] Dealing with trade-offs involving short- and longterm objectives, financial and market performances, and private and public aims is a common feature of proactive management issues. In order to resolve these trade-offs, marketing theory offers a clear, though rather idealistic, direction: Long-term support for clients. [9] Thankfully, the Social Science Citations Index of the Council for Scientific Information covers strategic management, which has been written in thousands of publications in the sciences, social sciences, and control, as well as the liberal arts and associated fields. [10] The interests of some stakeholders have been regularly traded off against those of preferred stakeholder groups in many traditional interpretations of strategy, while others have been neglected or sidelined. In a setting that is largely stable, such a strategy might be suitable. However, the limitations of conventional methods to strategic management are coming to light more and more in a world of growing turbulence and change. [11]

2. MATERIALS AND METHODS

Keshawars Korapai et al. EDAS (from the average solution distance-based estimation) (2015). Established evaluation technique. Distance from the mean response corresponds to best alternative in the EDAS approach (AV). Positive distance from the mean (PDA) and from the mean Negative distances are determined by the EDAS approach (NDA). The first two metrics created are This Measurements are for each alternative option and mean Differences between can be demonstrated answer. Higher PDA values and lower NDA values are better Indicates the solution. In fact, higher values of PDA and/or settlement due to lower values of NDA steps listed below can be used to implement the EDAS classic algorithm: Select the characteristics that best define the decision possibilities for the given decision problem. "Various options related to certain criteria the result matrix X shows how they work was created".

$$X = \begin{bmatrix} x_{11} & x_{12} & \cdots & x_{1n} \\ x_{21} & x_{22} & \cdots & x_{2n} \\ x_{31} & x_{32} & \cdots & x_{3n} \end{bmatrix}$$
Weights for the criterions are expressed in equation 2.
$$w_j = [w_1 & \cdots & w_n], \text{ where } \sum_{j=1}^n (w_1 & \cdots & w_n) = 1$$

$$w_i = [w_1 \quad \cdots \quad w_n], \text{ where } \sum_{i=1}^n (w_1 \quad \cdots \quad w_n) = 1$$
 (2)

The average result with regard to "all criteria must be computed using the formulas presented below", per the specification of the EDAS method:

$$AV_j = \frac{\sum_{j=1}^n k_{ij}}{n} \tag{3}$$

 $AV_j = \frac{\sum_{j=1}^n k_{ij}}{n} \tag{3}$ "The positive distance from average (PDA)" is expressed in equation 4. Here B is "Beneficial criteria" and C is "non-beneficial criteria".

$$PDA_{ij} = \begin{cases} \frac{\max(0, (x_{ij} - AV_{ij})}{AV_{ij}} \mid j \in B\\ \frac{\max(0, (AV_{ij} - x_{ij})}{AV_{ij}} \mid j \in C \end{cases}$$
(4)

"The negative distance from average (NDA)" is expressed in equation 5. Here B is "Beneficial criteria" and C is "non-beneficial criteria".

$$NDA_{ij} = \begin{cases} \frac{\max(0, (AV_{ij} - x_{ij})}{AV_{ij}} & | j \in B \\ \frac{\max(0, (x_{ij} - AV_{ij})}{AV_{ij}} & | j \in C \end{cases}$$

$$(5)$$

"Positive and from the average solution for all alternatives using a weighted sum of negative distances Normalized equation 2 multiplied with 4 and 5 respectively. Weighting of positive and negative distances The amounts are calculated by Eq"

$$SP_i = \sum_{j=1}^m w_j \times PDA_{ij}$$

$$SN_i = \sum_{j=1}^m w_j \times NDA_{ij}$$
(6)

"Positive and from the average solution for all alternatives A weighted sum of negative distances normalized using the equation 8 and 9".

zed using the equation 8 and 9".

$$NSP_{i} = \frac{SP_{i}}{max_{i}(SP_{i})}$$

$$NSN_{i} = 1 - (\frac{SN_{i}}{max_{i}(SN_{i})})$$
(9)

The average of the normalized "Positive and from the average solution for all alternatives A weighted sum of all negative distances Used to determine".

$$AS_i = \frac{(NSP_i + NSN_i)}{2} \tag{10}$$

Where $0 \le ASI \le 1$. "Among the other selected alternatives, the higher valuation Scored alternative as best choice selected".

Evaluation distribution algorithms (EDAs) are a kind of optimization set of rules for genetic algorithms Based on the transformation of shortcut and mutation operators through rating and selectivity the possibility found out from individuals is a version of distribution.[1] A certain type of mobile these are collective and decentralized businesses which might be participants of each other forming a populace also called algorithms. CUMDAN Cauchy is one of the carried out EDA variants.[2] It is a cellular evolutionary mechanism this is same Evaluation and environment are one (even though other environments can be used), it's far herbal and causal from human beings around the world to create new human beings Learns the mix of distributions. [3] The other variant of the Matrix Adaptation Evolution Strategy (CMAES) become applied. This is an evolution is the approach, which makes use of the Covarian matrix to estimate the brand new individual of the population. The EDAS method was first brought by means of Cashews this approach is from the common answer (AV) Sorts alternatives primarily based on distance.[4] Achieving such rankings is effective from common Measures such as distance (PDA) and mean to bad distance (NDA) are defined for every variation that reflects the difference of options from AV For info on the EDAS technique, study by means of Cashews Can be specific.[5]

3. ANALYSIS AND DISSECTION

	TABLE 1.	Strategic	management	in	Data	Set
--	----------	-----------	------------	----	------	-----

	DATA SET				
		Roman			
	Fall of Greek City- States	Empire	Industrial Revolution	Future	
Rationale	35.08	639.53	29.15	22.05	
Strategy Definition	29.12	182.97	33.69	27.3	
Major Contributors	64.08	622.58	29.18	23.1	
Application of Strategy	57	300	50	50	
AVj	46.32	436.27	35.505	30.6125	

This Table 1, EDAS Method Alternative Methodology for strategic management Returns the value of the dataset: Rationale, Strategy Definition, Major Contributors, and Application of Strategy. Evaluation Preference: Fall of Greek City- States, Roman Empire, Industrial Revolution, Future.

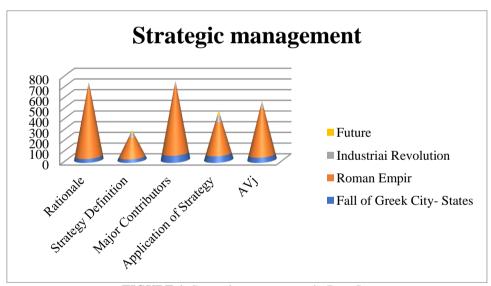


FIGURE 1. Strategic management in Data Set

This Figure 1, EDAS method in alternate mode A dataset for strategic management Displays the value: Rationale, Strategy Definition, Major Contributors, and Application of Strategy. Evaluation Preference: Fall of Greek City- States, Roman Empire, Industrial Revolution, Future.

TABLE 2. Strategic management in Positive Distance from Mean (PDA)

Positive Distance from Average (PDA)				
0	0.4659	0.17899	0.27971	
0	0	0.05112	0.10821	
0.38342	0.42705	0.17814	0.24541	
0.23057	0	0	0	

This table 2 shows that the values of Positive Distance from Average (PDA) for Hill-climbing using EDAS. Find the pair wise comparison value for Fall of Greek City- States, Roman Empire, Industrial Revolution, and Future.

TABLE 3. Strategic management Negative Distance from Mean (NDA)

Negative Distance from Mean (NDA)					
0.24266	0	0	0		
0.37133	0.5806	0	0		
0	0	0	0		
0	0.31235	0.40825	0.63332		

This table 3 shows that the values of Strategic management in Negative Distance from Average (NDA) For Hill-climbing using EDAS. Find the pair wise comparison value for Rationale, Strategy Definition, Major Contributors, and Application of Strategy.

TABLE 4 Strategic management in Weight age

Weight				
0.25	0.25	0.25	0.25	
0.25	0.25	0.25	0.25	
0.25	0.25	0.25	0.25	
0.25	0.25	0.25	0.25	

Table 4 Strategic management on weight in all Weight age same weight

TABLE 5. Strategic management in Weighted PDA and SPi

Weighted PDA				SPi
0	0.1165	0.0447	0.0699	0.2311
0	0	0.0128	0.0271	0.0398
0.0959	0.1068	0.0445	0.0614	0.3085
0.0576	0	0	0	0.0576

The table 5 is calculate the weight of Positive distance from mean (PDA), positive distance from mean multiple with weight value .Next we calculate the sum of positive weighted PDA.

TABLE 6. Strategic management in Weighted NDA and SNi

	SNi			
0.0607	0	0	0	0.0607
0.0928	0.1452	0	0	0.238
0	0	0	0	0
0	0.0781	0.1021	0.1583	0.3385

The table 6 is calculating the weight of Negative Distance from mean (PDA), negative distance from mean multiple with weight value. Next we calculate the sum of negative weighted NDA.

TABLE 7. Strategic management in NSPi, NSPi, ASi value

	NSPi	NSPi	ASi
Rationale	0.7493	0.8208	0.785015
Strategy Definition	0.1291	0.2969	0.21301
Major Contributors	1	1	1
Application of Strategy	0.1868	0	0.093422

This table 7 Strategic management in NSPi, NSPi , and ASi value used to calculated the average for positive and negative values.

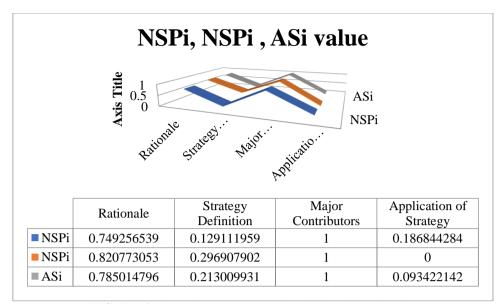


FIGURE 2. Strategic management in NSPi, NSPi, ASi value

This figure 2 Strategic management in NSPi, NSPi, and ASi value used to calculated the average for positive and negative values.

TABLE 8. Strategic management in Rank

	Rank
Rationale	2
Strategy Definition	3
Major Contributors	1
Application of Strategy	4

This table 8 shows that As a result, the main contributors rank first has gained, whereas the use of the strategy is low Ranks.

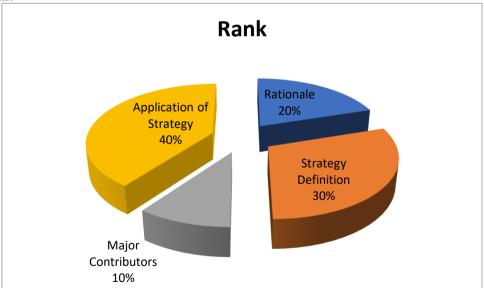


FIGURE 3. Strategic management in Rank

This figure 8 shows that "from the result it is seen that Major Contributors and is got the first rank whereas is the Application of Strategy got is having the lowest rank".

4. CONCLUSION

As a result, the main contributors rank first has gained, whereas the use of the strategy is low Ranks. As we examine the challenges in implementing award programmers, A one-size-fits-all approach Clearly not helping

businesses implement successful award programmers that cover the crucial factors that organizations need to get right To increase the value of awards. The next section examines how organizational characteristics and other aspects of production affect how value is created and captured through awards. The use of a diverse toolkit, aware of both the advantages and pitfalls of each approach, improves strategy. In this regard, management should be method driven rather than question and data driven. The levels of capable guardian were remarkably equal in both nations despite major differences in ambient institutional characteristics such institution size and type; statistically significant differences in frequencies ranging were only seen for the two strategy tasks. Furthermore, for the majority of strategic jobs, these tool support levels are fairly high.

REFERENCES

- [1]. Schitea, Dorin, Muhammet Deveci, Mihaela Iordache, Kürşad Bilgili, İbrahim Zeki A yurt, and Ioan Iordache. "Hydrogen mobility roll-up site selection using intuitionistic fuzzy sets based WASPAS, COPRAS and EDAS." International Journal of Hydrogen Energy 44, no. 16 (2019): 8585-8600.
- [2]. Kahraman, Cengiz, Mehdi Keshavarz Ghorabaee, Edmundas Kazimieras Zavadskas, Sezi Cevik Onar, Morteza Yazdani, and Basar Oztaysi. "Intuitionistic fuzzy EDAS method: an application to solid waste disposal site selection." Journal of Environmental Engineering and Landscape Management 25, no. 1 (2017): 1-12.
- [3]. Valdez-Peña, S. Ivvan, Arturo Hernández-Aguirre, and Salvador Botello-Rionda. "Approximating the search distribution to the selection distribution in EDAs." In Proceedings of the 11th Annual conference on Genetic and evolutionary computation, pp. 461-468. 2009.
- [4]. Santana, Roberto, Alexander Mendiburu, and Jose A. Lozano. "Structural transfer using EDAs: An application to multi-marker tagging SNP selection." In 2012 IEEE Congress on Evolutionary Computation, pp. 1-8. IEEE, 2012.
- [5]. Bosman, Peter AN. "On empirical memory design, faster selection of Bayesian factorizations and parameter-free Gaussian EDAs." In Proceedings of the 11th Annual conference on Genetic and evolutionary computation, pp. 389-396. 2009.
- [6]. Bracker, Jeffrey. "The historical development of the strategic management concept." Academy of management review 5, no. 2 (1980): 219-224.
- [7]. Bettis, Richard A. "Strategic management and the straightjacket: An editorial essay." Organization Science 2, no. 3 (1991): 315-319.
- [8]. Pavitt, Keith. "What we know about the strategic management of technology." California management review 32, no. 3 (1990): 17-26.
- [9]. Fuertes, Guillermo, Miguel Alfaro, Manuel Vargas, Sebastian Gutierrez, Rodrigo Ternero, and Jorge Sabattin. "Conceptual framework for the strategic management: a literature review—descriptive." Journal of Engineering 2020 (2020): 1-21.
- [10]. Phelan, Steven E., Manuel Ferreira, and Rommel Salvador. "The first twenty years of the Strategic Management Journal." Strategic Management Journal 23, no. 12 (2002): 1161-1168.
- [11]. Ginter, Peter M., and W. Jack Duncan. "Macroenvironmental analysis for strategic management." Long Range Planning 23, no. 6 (1990): 91-100.
- [12]. Mišanková, Mária, and Katarína Kočišová. "Strategic implementation as a part of strategic management." Procedia-Social and Behavioral Sciences 110 (2014): 861-870.
- [13]. Mintzberg, Henry. "The design school: reconsidering the basic premises of strategic management." Strategic management journal 11, no. 3 (1990): 171-195.
- [14]. Biggadike, E. Ralph. "The contributions of marketing to strategic management." Academy of Management Review 6, no. 4 (1981): 621-632.
- [15]. Franke, Richard H., Timothy W. Edlund, and Frederick Oster III. "The development of strategic management: Journal quality and article impact." Strategic Management Journal 11, no. 3 (1990): 243-253.
- [16]. Freeman, R. Edward, and John McVea. "A stakeholder approach to strategic management." The Blackwell handbook of strategic management (2005): 183-201.
- [17]. Gallus, Jana, and Bruno S. Frey. "Awards: A strategic management perspective." Strategic Management Journal 37, no. 8 (2016): 1699-1714.
- [18]. Bettis, Richard, Alfonso Gambardella, Constance Helfat, and Will Mitchell. "Quantitative empirical analysis in strategic management." Strategic management journal (2014): 949-953.
- [19]. Clark, Delwyn N. "Strategic management tool usage: a comparative study." Strategic Change 6, no. 7 (1997): 417-427.
- [20]. Ackermann, Fran, and Colin Eden. "Strategic management of stakeholders: Theory and practice." Long range planning 44, no. 3 (2011): 179-196.