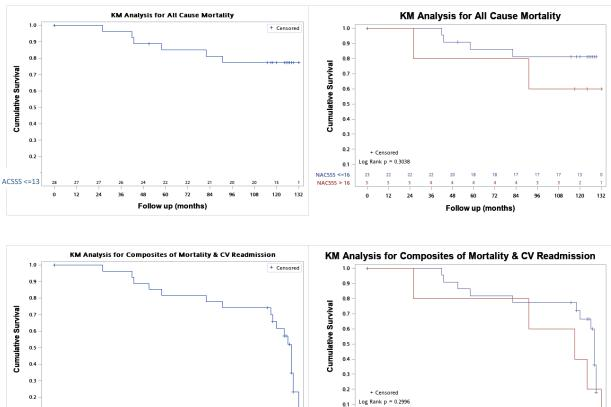
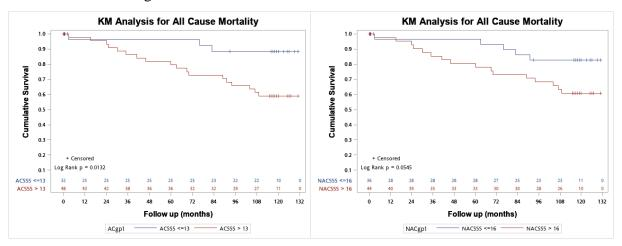
S3 Fig. Kaplan-Meier (KM) analysis for all cause mortality and composites of mortality and cardiovascular (CV)-related re-admission in subgroups of discordant and concordant findings of AC and NAC.

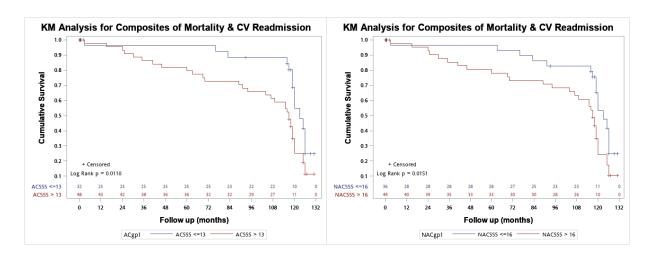
• Discordant findings of AC and NAC



NACSSS <=16 NACSSS > 16

• Concordant findings of AC and NAC





AC: attenuation correction; NAC: non-attenuation correction; SSS: summed stress score